

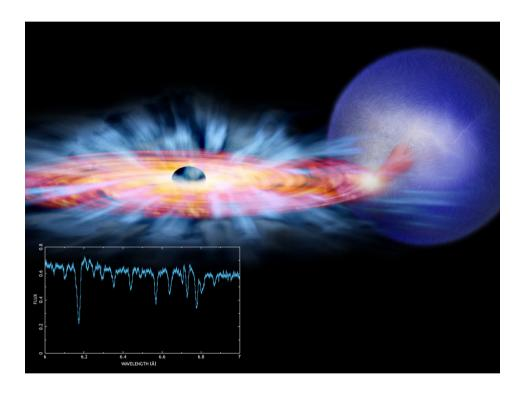
High-resolution X-ray spectroscopy from X-ray binaries

María Díaz Trigo





X-ray binaries

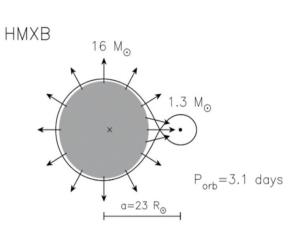


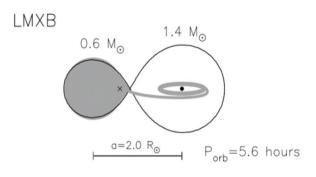
Credit: Illustration: NASA/CXC/M.Weiss; X-ray Spectrum: NASA/CXC/U.Michigan/J.Miller et al.

- +ES+ 0 +
- Important for understanding stellar evolution (especially in the era of gravitational waves)
- Great laboratories to study mass accretion and jet formation
- Test-beds for general relativity
- Variability timescales from milliseconds to days / months imply that we can see changes in accretion processes in real time (for example, jet formation/quenching, accretion state changes...)



High and low mass X-ray binaries





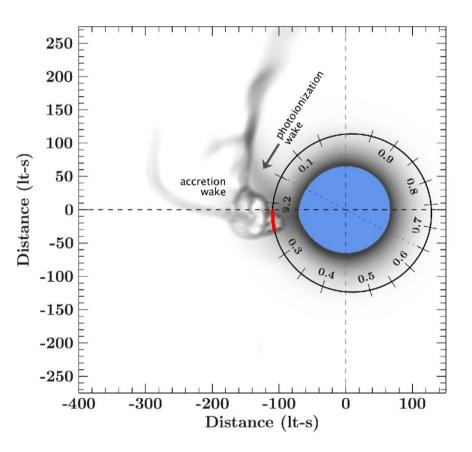
- "High mass" and "low mass" refer to the mass of the companion star
 - HMXBs: companions of > 10 M_{Sun}
 - LMXBs: companions of < 1.5 M_{Sun}
- Accretion via:
 - Roche lobe overflow (disc-fed systems)
 - Wind (wind-fed systems)

(but note that accretion discs may form in wind-accreting systems without invoking Roche lobe overflow, El Mellah et al. 2019)



High and low mass X-ray binaries

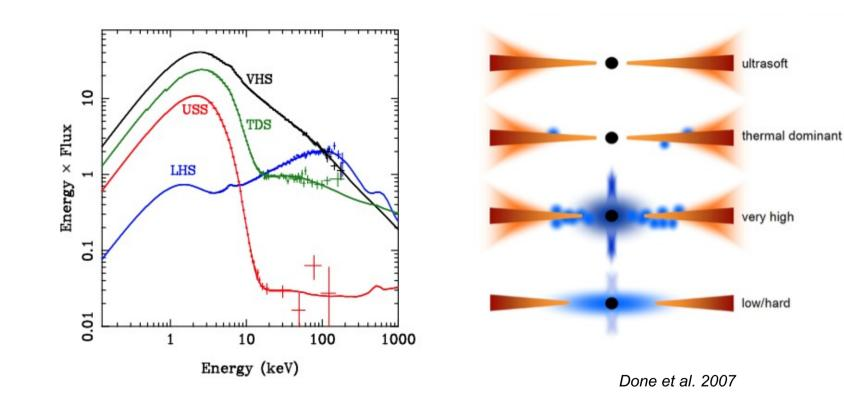
- **HMXBs**: studies of the stellar wind and the effect of irradiation and gravitational pull from the compact object on the wind
- LMXBs: studies of the accretion disc (disc atmospheres, coronae, absorption dips, reflection) and the compact object (e.g. bursts, gravitationally redshifted lines)



Grinberg et al. 2017



Accretion states

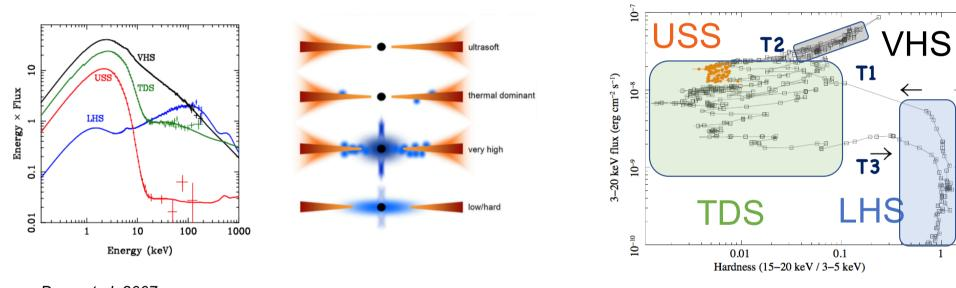


6 M. Diaz Trigo, 03.08.23, High Resolution X-ray Spectroscopy, A Chandra workshop



1

Accretion states

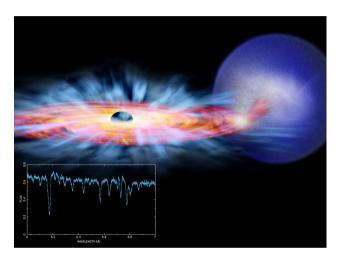


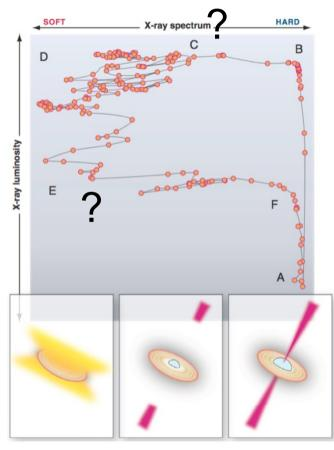
Done et al. 2007

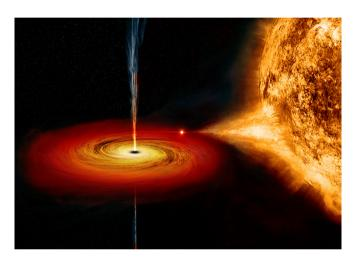
Adapted from Uttley et al. 2015



Accretion states







Fender et al. 2014



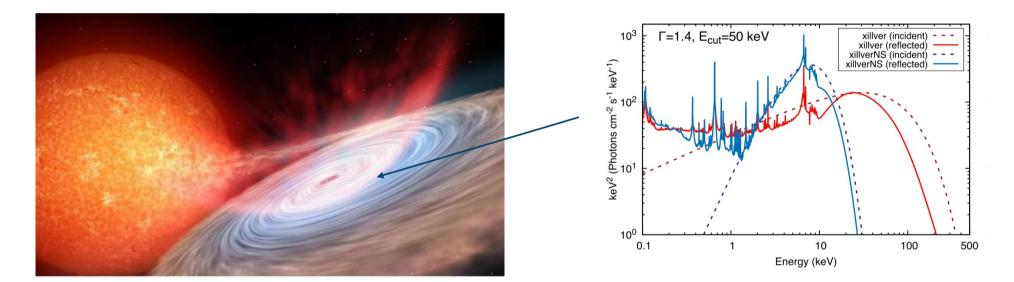
X-ray binaries at high spectral resolution in X-rays

- Plasma dynamics
 - Is the plasma inflowing/outflowing?
 - Radial and orbital dependence (determine masses of compact objects!)
 - Vertical structure
 - Systemic velocity (supernovae kick-offs?)
 - Turbulent velocity
- Plasma density and column density
- Plasma temperature and ionisation
- In some cases determine element abundances

⁹ M. Diaz Trigo, 03.08.23, High Resolution X-ray Spectroscopy, A Chandra workshop



Reflection from the inner disc

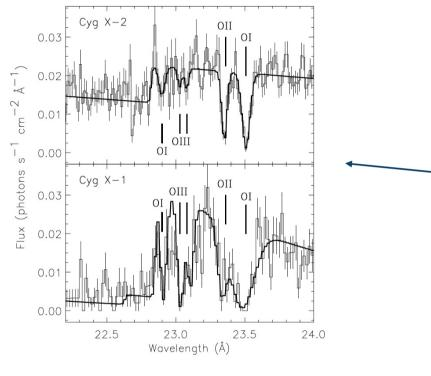


Garcia et al. 2022

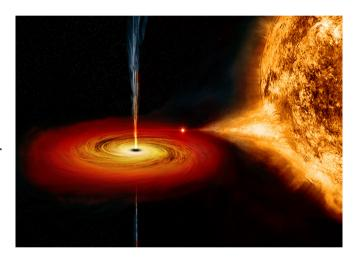
(see Javier Garcia's talk)



Studies of the ISM



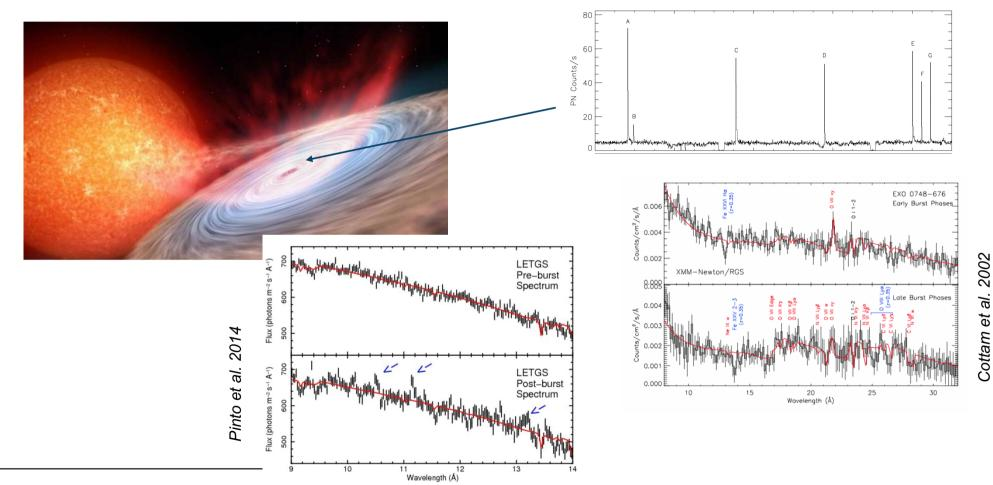
Juett et al. 2004



(see Ioanna Psadaraki's talk)

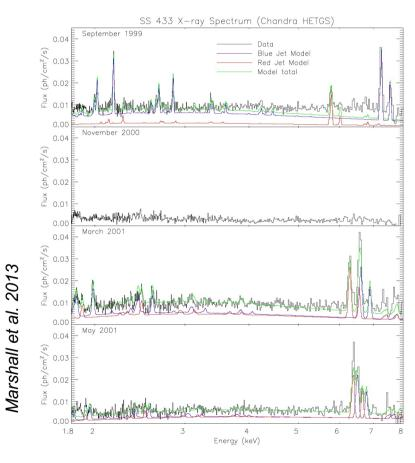


Bursts from the neutron star






Jets



¹⁵ M. Diaz Trigo, 03.08.23, High Resolution X-ray Spectroscopy, A Chandra workshop



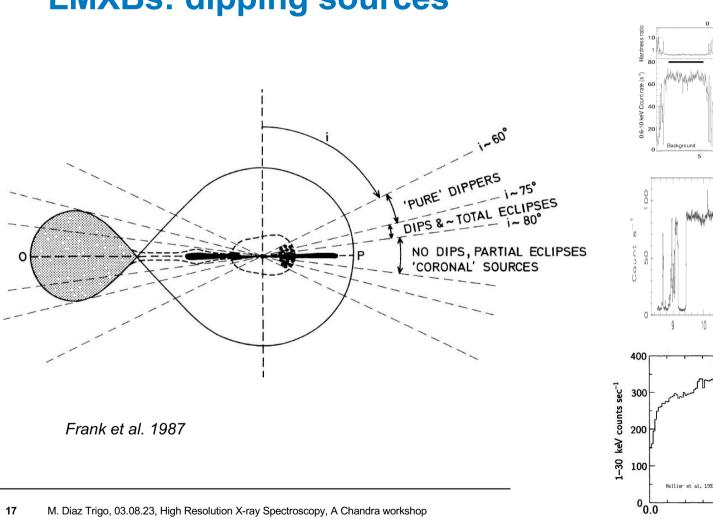
- Doppler-shifted lines from precessing jets
- X-ray emission lines arise in hot thermal plasma in the jet at distances of 10¹² - 10¹³ cm from the compact object
- Jet opening angle 5x smaller than for optical lines

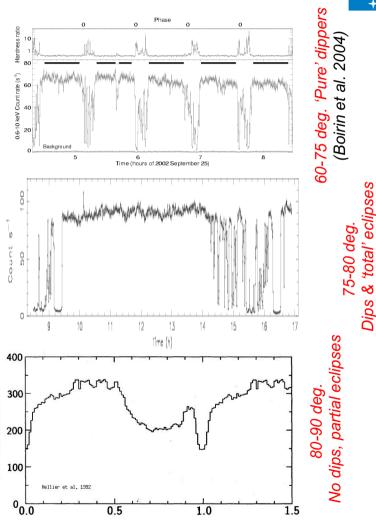


LMXBs

. . .

- High-inclination sources: disc atmospheres and winds (see Peter Kosec's talk)
- Radial velocities: determine mass of the compact object
- Disc reflection (see Javier Garcia's talk)
- ISM studies (see Ioanna Psdaraki's talk)
- Neutron star bursters: effect of bursts on accretion discs, neutron star photospheres
- Circumbinary material
- Accretion streams

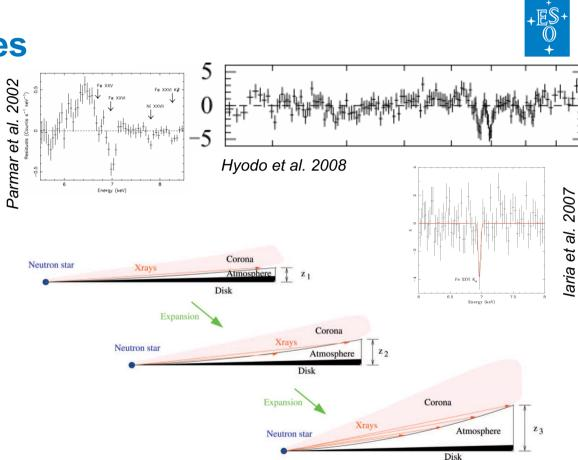




Orbital phase

(Sidoli et al. 2001)

LMXBs: dipping sources

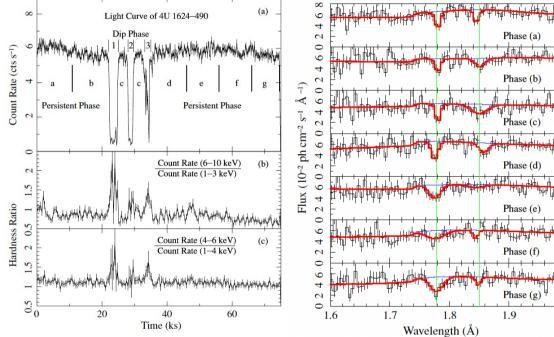


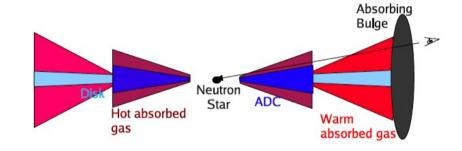
Jimenez-Garate et al. 2002 (see also Krolik 1981, Ko & Kallman 1991...)

LMXBs: disc atmospheres

- Highly ionized absorption lines observed in sources at high inclination
- Implies plasma's equatorial shape (like a pancake!)
- Scale height: increases to ~0.1-0.2 (h/r) with irradiation (compared to Shakura-Sunyaev disc)
- Vertical and/or radial stratification within the atmosphere (see Her X-1 on P. Kosec's talk!)



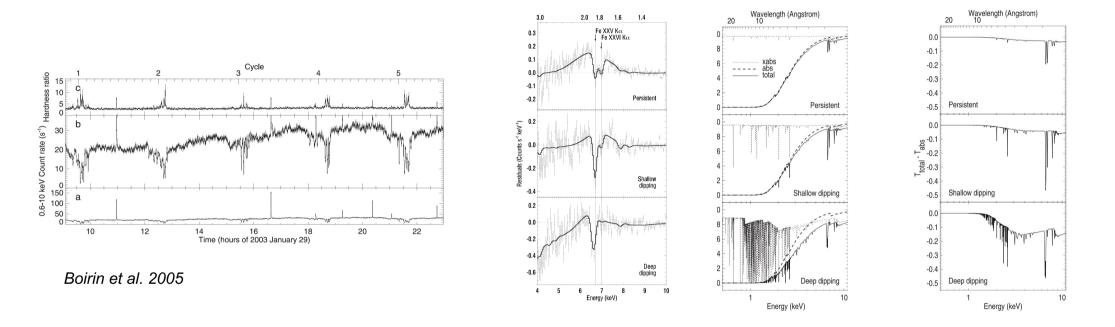




Xiang et al. 2009



Mapping plasmas: multi-phases



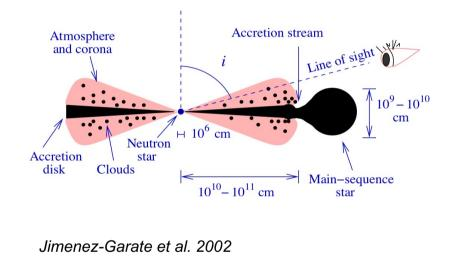
Complex changes in the light curves and spectral continuum modeled via changes in photoionized plasmas. All sources at high inclination show similar changes (*Boirin et al. 2005, Díaz Trigo et al 2006*)

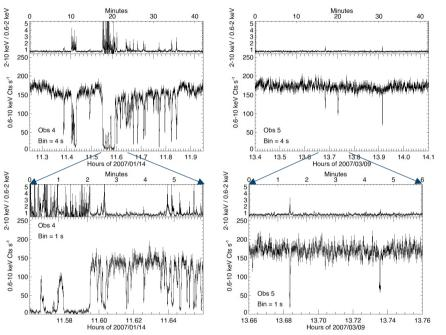
²¹ M. Diaz Trigo, 03.08.23, High Resolution X-ray Spectroscopy, A Chandra workshop



Díaz Trigo et al 2009

Mapping plasmas: multi-phases / clumps?



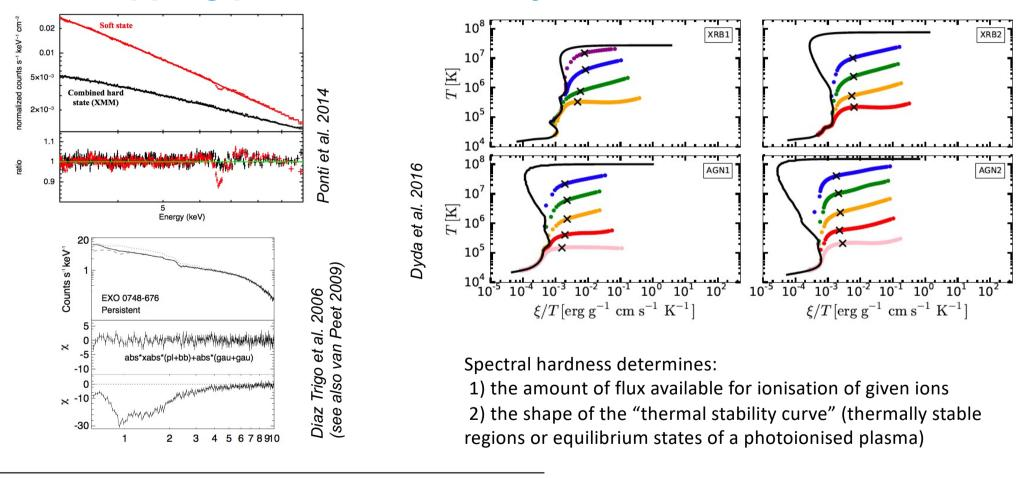


Dips that are uncorrelated with the orbital phase could be produced by orbital clouds crossing the line of sight (size > 10⁶ cm)

²² M. Diaz Trigo, 03.08.23, High Resolution X-ray Spectroscopy, A Chandra workshop

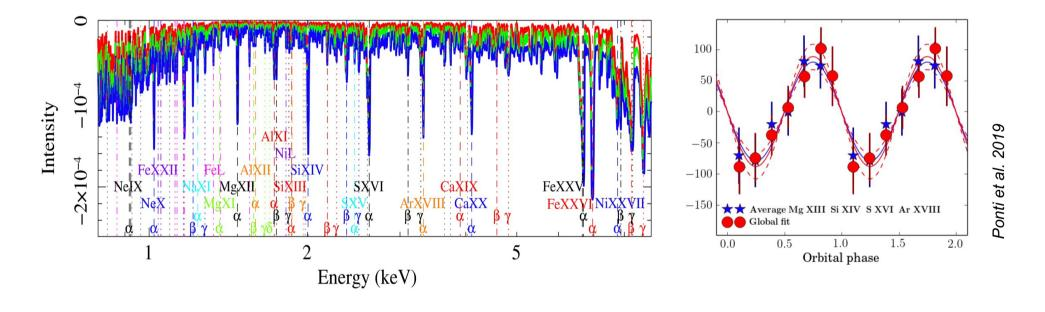


Mapping plasmas: variability with accretion state





Radial velocities



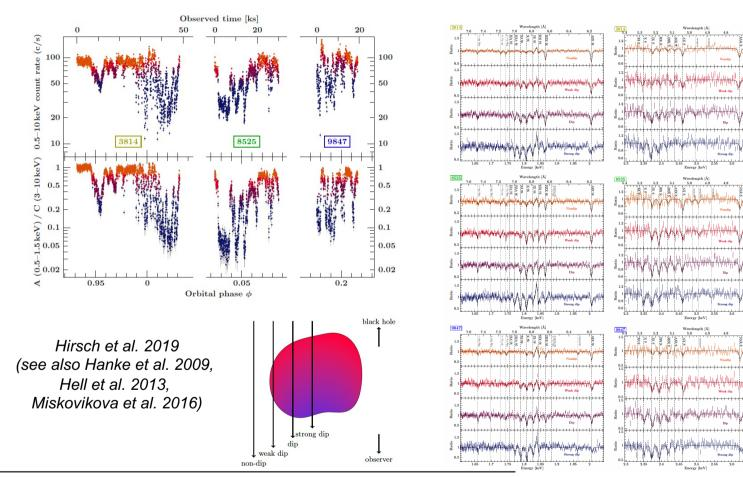


HMXBs

- Stellar winds:
 - Mass loss rates and terminal velocities from stellar winds poorly known
 - Understanding wind clumping crucial to determine mass loss rates (see L. Oskinova's talk)
- Studies in HMXBs:
 - Focused winds
 - Accretion/photoionisation wakes
 - Clumps
 - Shocks?
 - Connection to super-Eddington accretion (Ultra-luminous X-ray sources, see P. Kosec's talk)
 (Cen X-3 presented in J. Rodes-Roca's talk)



Mapping plasmas: multi-phases / clumps

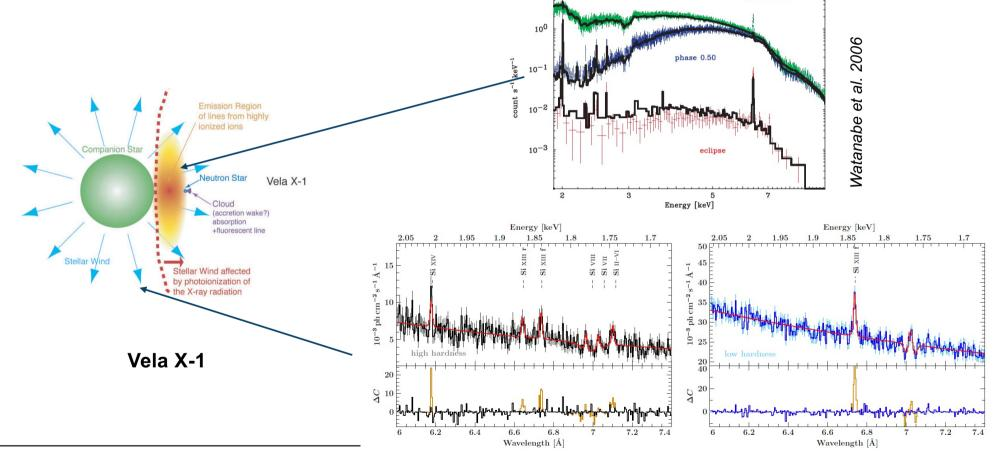


Cyg X-1

(variability attributed to clumps in the stellar wind)



Accretion wakes, photoionisation, shocks...



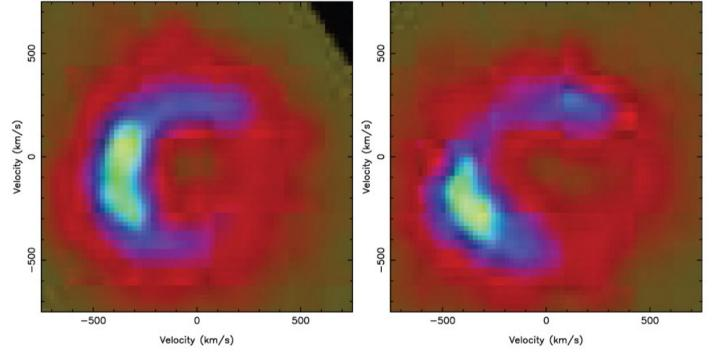
Grinberg et al. 2017



Some open questions and "resolving" them with high-resolution X-ray spectroscopy



What high spectral resolution can give you



Could we get a Doppler map of a NS X-ray binary in X-rays?

(while waiting for a X-ray interferometer in space, Uttley et al. 2020)

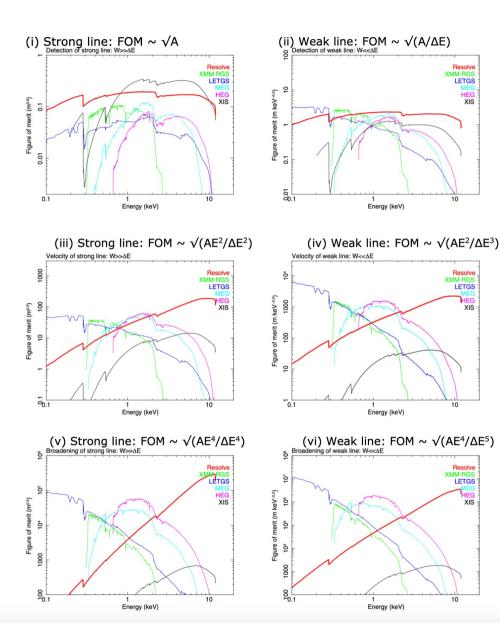
²⁹ M. Diaz Trigo, 03.08.23, High Resolution X-ray Spectroscopy, A Chandra workshop

XRISM

XRISM/Resolve (X-ray calorimeter)

	Parameter	Requirement			
	Energy resolution	7 eV (FWHM)			
	Energy scale accuracy	±2eV			
	Residual Background	2 x 10 ⁻³ counts/s/keV			
	Field of view	2.9 x 2.9 arcmin			
	Angular resolution	1.7 arcmin (HPD)			
	Effective area (1 keV)	> 160 cm ²			
	Effective area (6 keV)	> 210 cm ²			
	Cryogen-mode Lifetime	3 years			
(Operational Efficiency	> 90%			

XRISM Quick Reference Guide



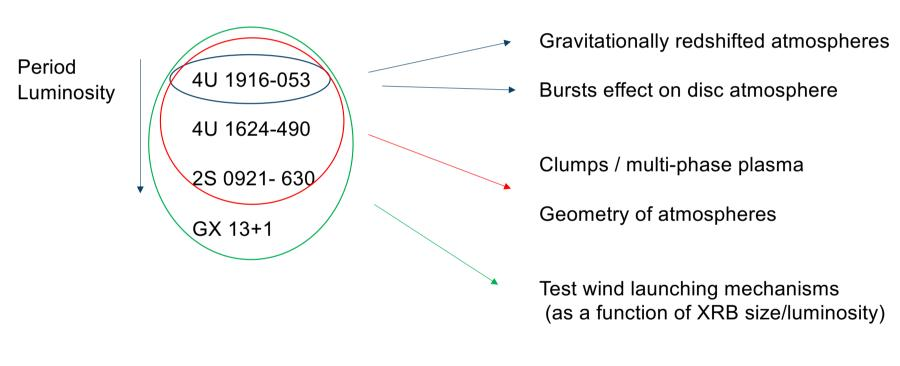


XRISM PV Phase XRBs

Target	Exp. Time (ks)			
<u>4U 1916-053</u>	50		-	compact objects (BH, NS),
<u>4U 1624-490</u>	50		stellar companions (wind or disc fed) and accretion rates	
<u>GX 13+1</u>	30			
<u>Cyg X-1</u>	100			
<u>SS 433</u>	80			
<u>Cyg X-3</u>	40	Target		Exp. Time (ks)
<u>Cen X-3</u>	90	<u>2S 0921-630</u>		80
		<u>Cir X-1</u>		40
		Vela X-1		70

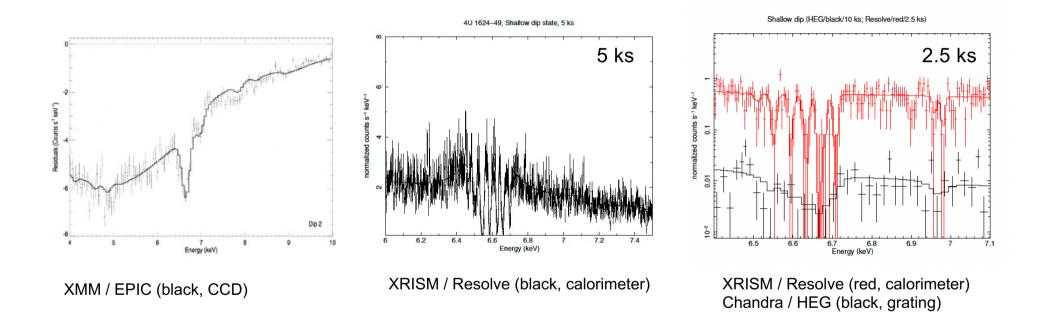


LMXBs with XRISM





LMXBs with XRISM




Map for the first time Fe L and Fe K simultaneously at high resolution!

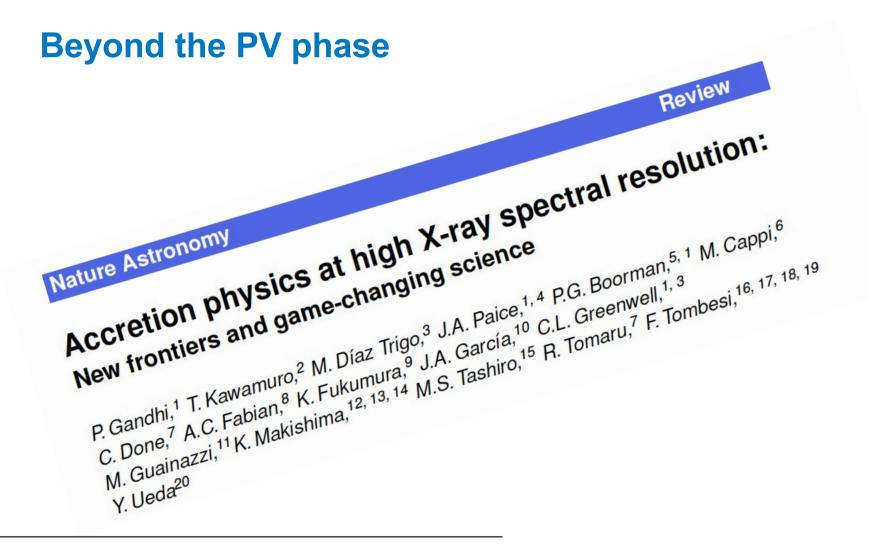
³³ M. Diaz Trigo, 03.08.23, High Resolution X-ray Spectroscopy, A Chandra workshop

HMXBs with XRISM











Summary

Past 20 years:

- Established the presence of several, mainly photoionised, plasmas above the accretion discs (atmospheres) and outflowing (winds)
- Orbital-phase dependence
- Vertical and radial stratification
- Variability of the plasmas with the continuum illumination
- Theoretical efforts on RHD/MHD simulations

Future:

- Put all ingredients together to fully map the "disc" structure (including scattering and shielded regions and winds)
- Use variability at diverse timescales to study multi-phase winds (both disc and stellar)

³⁶ M. Diaz Trigo, 03.08.23, High Resolution X-ray Spectroscopy, A Chandra workshop

Fellowships in Germany or Chile

Here you can find all the information related to the ESO Fellowship Programme and the recruitment process.

The application deadline is every year on October 15.

If you are interested in applying for the ESO Fellowship in Germany or Chile, please read carefully the instructions for applicants.

For a general overview of the ESO Fellowship Programme please download the ESO Fellowship brochure and click on the topics below for further details.

What makes it unique	Mission and Vision	How we support you
Duration and Frame of the Programme	Fellows' Research	Fellows and ESO Projects
Development Programme	Recruitment Process	Remuneration and Benefits